
SMPS Capacitors (SK Style)

Commercial Radial Range

PRODUCT OFFERING - COG, N1500, X7R AND Z5U

AVX SK styles are conformally coated MLC capacitors for input or output filtering in switch mode power supplies. They are specially processed to handle high currents and are low enough in cost for commercial SMPS application.



ELECTRICAL SPECIFICATIONS

Temperature Coefficient

COG: A Temperature Coefficient $-0.0\pm30~ppm/^{\circ}C, -55^{\circ}$ to $+125^{\circ}C$ N1500: 4 Temperature Coefficient $-1500.0\pm250~ppm/^{\circ}C$ X7R: C Temperature Coefficient $-1500.0\pm250~ppm/^{\circ}C$ Z5U: E Temperature Coefficient $-1500.0\pm250~ppm/^{\circ}C$ $-1500.0\pm250~ppm/^{\circ}C$ -1

Capacitance Test (MIL-STD-202 Method 305)

COG, N1500: 25°C, 1.0 \pm 0.2 Vrms (open circuit voltage) at 1KHz

X7R: 25°C, 1.0±0.2 Vrms (open circuit voltage) at 1KHz Z5U: 25°C, 0.5 Vrms max (open circuit voltage) at 1KHz

250. 25 C, 0.5 viris max (open circuit v

Dissipation Factor 25°C

C0G, N1500: 0.15% Max @ 25°C, 1.0 \pm 0.2 Vrms (open circuit voltage) at 1KHz X7R: 2.5% Max @ 25°C, 1.0 \pm 0.2 Vrms (open circuit voltage) at 1KHz Z5U: 3.0% Max @ 25°C, 0.5 Vrms max (open circuit voltage) at 1KHz

Insulation Resistance 25°C (MIL-STD-202 Method 302)

COG, N1500, X7R: 100K M Ω or 1000 M Ω - μ F, whichever is less.

Z5U: 10K M Ω or 1000 M Ω -μF, whichever is less.

Insulation Resistance 125°C (MIL-STD-202 Method 302)

COG, N1500, X7R: 10K M Ω or 100 M Ω - μF , whichever is less.

Z5U: 1 KM Ω or 100 M Ω -μF, whichever is less.

Dielectric Withstanding Voltage 25°C (Flash Test)

COG, N1500, X7R: 250% rated voltage for 5 seconds with 50 mA max charging current. (500 Volt units @ 750 VDC)

Z5U: 200% rated voltage for 5 seconds with 50 mA max charging current.

Life Test (1000 hrs)

COG, N1500, X7R: 200% rated voltage at +125°C. (500 Volt units @ 600 VDC)

Z5U: 150% rated voltage at +85°C

Moisture Resistance (MIL-STD-202 Method 106)

COG, N1500, X7R, Z5U: Ten cycles with no voltage applied.

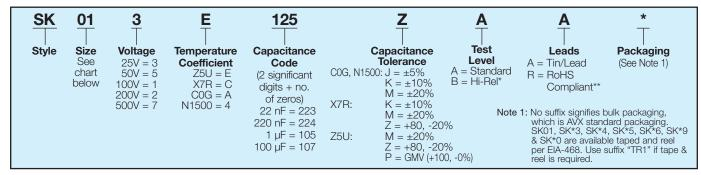
Thermal Shock (MIL-STD-202 Method 107, Condition A)

Immersion Cycling (MIL-STD-202 Method 104, Condition B)

Resistance To Solder Heat (MIL-STD-202, Method 210,

Condition B. for 20 seconds)

HOW TO ORDER



Note: Capacitors with X7R and Z5U dielectrics are not intended for applications across AC supply mains or AC line filtering with polarity reversal. Contact plant for recommendations.

- *Hi-Rel screening for C0G, N1500 and X7R only. Screening consists of 100% Group A (B Level), Subgroup 1 per MIL-PRF-49470.
- **RoHS Compliant parts are not available in the Z5U dielectric.

TAPE & REEL QUANTITY				
Part	Pieces			
SK01	2000			
SK03/SK53	1000			
SK04/SK54	1000			
SK05/SK55	500			
SK06/SK56	500			
SK07	N/A			
SK08 N/A				
SK09/SK59	500			
SK10/SK60	400			

RoHS				
Part	Available			
SK01	Yes			
SK03/SK53	Yes			
SK04/SK54	Yes			
SK05/SK55	Yes			
SK06/SK56	Yes			
SK07	Yes			
SK08	Yes			
SK09/SK59	Yes			
SK10/SK60	Yes			

Not RoHS Compliant



For RoHS compliant products, please select correct termination style.

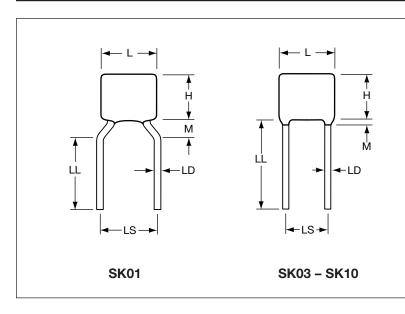


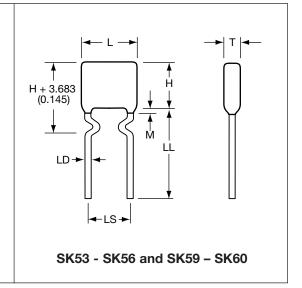
Performance of SMPS capacitors can be simulated by downloading SpiCalci software program - http://www.avx.com/SpiApps/default.asp#spicalci
Custom values, ratings and configurations are also available.



SMPS Capacitors (SK Style)

Product Offering - C0G, X7R and Z5U





C0G Capacitance Range (µF)

Style	25 WVDC min./max.	50 WVDC min./max.	100 WVDC min./max.	200 WVDC min./max.	500 WVDC min./max.
SK01	.001/0.015	.001/0.012	.001/0.010	.0010/0.0056	.0010/0.0018
SK03/SK53	.01/0.056	.01/0.047	.01/0.039	.001/0.022	.001/0.0068
SK04/SK54	.01/0.12	.01/0.10	.01/0.082	.01/0.047	.001/0.015
SK05/SK55	.01/0.18	.01/0.15	.01/0.12	.01/0.068	.001/0.022
SK06/SK56	.10/0.56	.01/0.47	.01/0.39	.01/0.22	.01/0.068
SK07	.10/0.68	.01/0.56	.01/0.47	.01/0.27	.01/0.082
SK08	.82/1.20	.68/1.10	.56/0.82	.33/0.47	.10/0.15
SK09/SK59	.10/0.27	.01/0.22	.01/0.18	.01/0.10	.001/0.039
SK10/SK60	.10/0.68	.01/0.56	.01/0.47	.01/0.27	.01/0.082

N1500 Capacitance Range (µF)

Style	50 WVDC min./max.	100 WVDC min./max.	200 WVDC min./max.	500 WVDC min./max.
SK01	.001/0.022	.001/0.018	.001/0.012	.001/0.0027
SK03/SK53	.01/0.10	.01/0.082	.01/0.056	.001/0.012
SK04/SK54	.01/0.22	.01/0.15	.01/0.12	.001/0.027
SK05/SK55	.01/0.27	.01/0.22	.01/0.18	.001/0.039
SK06/SK56	.01/0.82	.01/0.68	.01/0.47	.01/0.12
SK07	.01/1.00	.01/0.82	.01/0.56	.01/0.15
SK08	.68/2.00	.88/1.60	.62/1.20	.21/0.30
SK09/SK59	.01/0.56	.01/0.39	.01/0.27	.01/0.068
SK10/SK60	.01/1.00	.01/0.82	.01/0.68	.01/0.15

X7R Capacitance Range (uF)

yti i Supusitanss Hangs (pr.)						
Style	25 WVDC min./max.	50 WVDC min./max.	100 WVDC min./max.	200 WVDC min./max.	500 WVDC min./max.	
SK01	.01/0.39	.01/0.33	.01/0.27	.01/0.12	.001/0.047	
SK03/SK53	.10/2.2	.10/1.8	.01/1.5	.01/0.68	.01/0.27	
SK04/SK54	.10/4.7	.10/3.3	.10/2.7	.01/1.0	.01/0.47	
SK05/SK55	.10/6.8	.10/6.8	.10/3.9	.10/1.8	.01/0.68	
SK06/SK56	1.0/15	1.0/10	.10/5.6	.10/3.9	.10/1.5	
SK07	1.0/18	1.0/14	1.0/8.2	.10/4.7	.10/2.2	
SK08	22/33	15/22	10/15	5.6/8.2	2.2/3.9	
SK09/SK59	.10/8.2	.10/5.6	.10/3.3	.10/2.2	.10/1.2	
SK10/SK60	1.0/18	1.0/12	.10/6.8	.10/4.7	.10/2.2	

Z5U Capacitance Range (μF)

	-		•	-
Style	25 WVDC min./max.	50 WVDC min./max.	100 WVDC min./max.	200 WVDC min./max.
SK01	.10/1.2	.10/0.82	.10/0.47	.10/0.33
SK03/SK53	.10/5.6	.10/3.30	.10/2.20	.10/1.50
SK04/SK54	1.0/10.0	1.0/8.20	.10/4.70	.10/3.30
SK05/SK55	1.0/18.0	1.0/10.00	1.0/6.80	.10/4.70
SK06/SK56	1.0/47.0	1.0/39.00	1.0/22.00	1.0/15.00
SK07	1.0/68.0	1.0/47.00	1.0/27.00	1.0/18.00
SK08	82/120.0	56/100.00	33/47.00	22/33.00
SK09/SK59	1.0/27.0	1.0/18.00	1.0/10.00	1.0/6.80
SK10/SK60	1.0/56.0	1.0/39.00	1.0/22.00	1.0/18.00

DIMENSIONS millimeters (inches)

Style	L (max.)	H (max.)	T (max.)	LS (nom.)	LD (nom.)
SK01	5.08 (0.200)	5.08 (0.200)	5.08 (0.200)	5.08 (0.200)	0.508 (0.020)
SK03/SK53	7.62 (0.300)	7.62 (0.300)	5.08 (0.200)	5.08 (0.200)	0.508 (0.020)
SK04/SK54	10.2 (0.400)	10.2 (0.400)	5.08 (0.200)	5.08 (0.200)	0.508 (0.020)
SK05/SK55	12.7 (0.500)	12.7 (0.500)	5.08 (0.200)	10.2 (0.400)	0.635 (0.025)
SK06/SK56	22.1 (0.870)	15.2 (0.600)	5.08 (0.200)	20.1 (0.790)	0.813 (0.032)
SK07	27.9 (1.100)	15.2 (0.600)	5.08 (0.200)	24.9 (0.980)	0.813 (0.032)
SK08	27.9 (1.100)	15.2 (0.600)	8.89 (0.350)	24.9 (0.980)	0.813 (0.032)
SK09/SK59	17.0 (0.670)	13.7 (0.540)	5.08 (0.200)	14.6 (0.575)	0.635 (0.025)
SK10/SK60	23.6 (0.930)	18.3 (0.720)	6.35 (0.250)	20.3 (0.800)	0.813 (0.032)

L = Length H = Height

T = Thickness M = Meniscus 1.52 (0.060) max. LS = Lead Spacing Nominal ±.787 (0.031)

LL = Lead Length 50.8 (2.000) max./25.4 (1.000) min.

LD = Lead Diameter Nominal ±.050 (0.002)