C&K EP Series

Sealed Tiny Pushbutton Switches

Features/Benefits

- Sealed against solder & cleaning processes
- Thru-hole and surface mount models
- Snap-fitting actuator accepts standard caps
- Tape & reel packaging available
- RoHS compliant models available



Typical Applications

- Telecommunications and networking equipment
- Computers and peripherals
- Instrumentation and controls



Specifications

CONTACT RATING: B contact material: 0.4 VA max. @ 20 V AC or DC max. See page A-11 for additional ratings.

ELECTRICAL LIFE: EP11, EP21 models: 60,000 make-and-break cycles at full load. EP12 models: 30,000 cycles.

CONTACT RESISTANCE: Below 20 mΩ typ. initial @ 2-4 V DC, 100 mA, for both silver and gold plated contacts. INSULATION RESISTANCE: $10^9 \Omega$ min.

DIELECTRIC STRENGTH: 1000 Vrms min. @ sea level.

OPERATING TEMPERATURE: -30°C to 85°C.

SOLDERABILITY: Per MIL-STD-202F method 208D, or EIA RS-186E method 9 (1 hour steam aging).

DEGREE OF PROTECTION: IP57; Protection against harmful dust deposit, full-scale voltage protection, temporary immersion.

PACKAGING: Surface mount switches standard in anti-static tape and reel packaging per EIA 481-3, see page A-12 for drawings and reel information. Tape and cover strip are conductive for use near statically sensitive components, consult Customer Service Center.

Materials

CASE & BUSHING: Glass filled nylon 6/6, flame retardant, heat stabilized (UL 94V-0). SA surface mount: High temperature material, glass filled nylon 4/6, flame retardant, heat stabilized (UL 94V-0).

PLUNGER: Thermoplastic polyester or glass filled nylon (UL 94V-0), with internal o-ring seal. SA surface mount: High temperature material, glass filled nylon 4/6, flame retardant, heat stabilized (UL 94V-0).

SWITCH SUPPORT: Brass, matte-tin plated.

CONTACTS & TERMINALS: B contact material: Copper alloy, with gold plate over nickel plate. See page A-11 for additional contact materials.

TERMINAL SEAL: Epoxy.

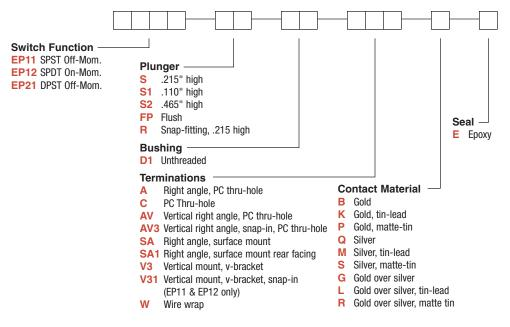
NOTE: Any models supplied with Q, B, P, S, R or G contact material are RoHS compliant. For the latest information regarding RoHS compliance, please go to: www.ittcannon.com/rohs

NOTE: Specifications and materials listed above are for switches with standard options. For information on specific and custom switches, consult Customer Service Center.

CAUTION: PC mounting layouts and pads as shown are designed to be compatible with the latest equipment and reflow techniques. Care should be taken in the design and location of PC lands to suit individual needs. Orientation relative to reflow direction may significantly impact solder joint integrity.

Build-A-Switch

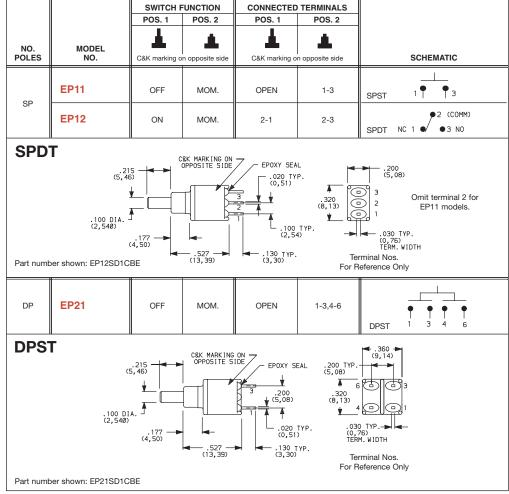
To order, simply select desired option from each category and place in the appropriate box. Available options are shown and described on pages A-8 thru A-11. For additional options not shown in catalog, consult Customer Service Center. All models are process sealed to withstand machine soldering temperatures and pressure wash cleaning methods.



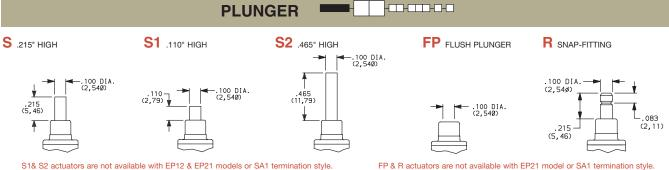





SWITCH FUNCTION



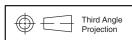
All models Me with all options when ordered with G, L, M or Q contact material.





NOTE: Internal actuator o-ring standard.

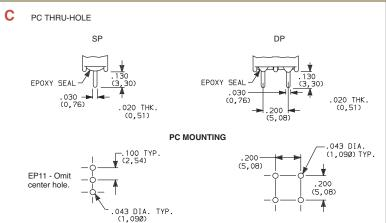


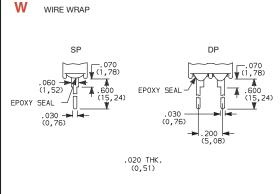


C&K EP Series

Sealed Tiny Pushbutton Switches

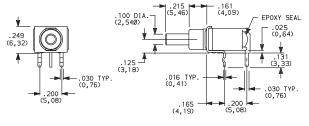


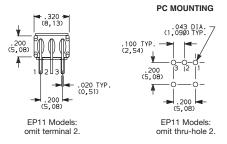




RIGHT ANGLE, PC THRU-HOLE

SP and DP



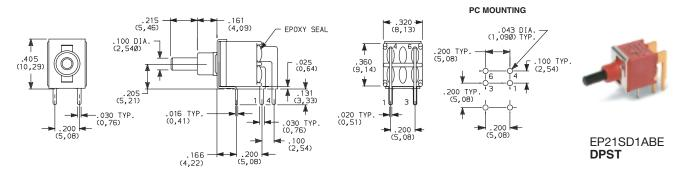


SP and DP

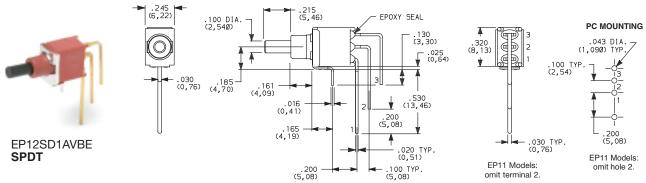


EP12SD1ABE **SPDT**

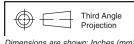
RIGHT ANGLE, PC THRU-HOLE



AV VERTICAL RIGHT ANGLE, PC THRU-HOLE



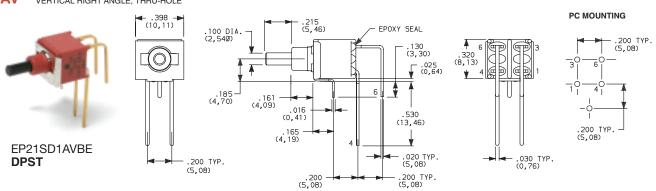
NOTE: Terminal bend radii and lead-in manufacturing option.





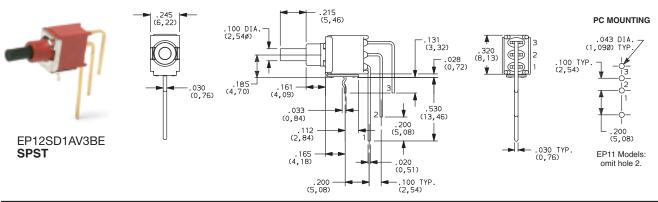
700 **TERMINATIONS**



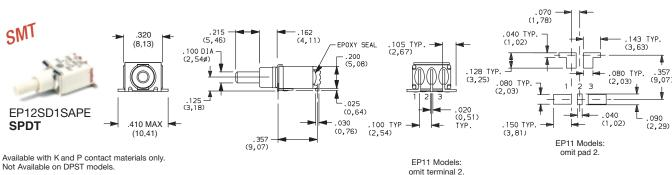


NOTE: Terminal bend radii and lead-in manufacturing option.

AV3 VERTICAL RIGHT ANGLE, SNAP-IN, PC THRU-HOLE



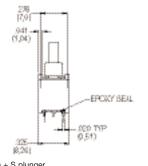


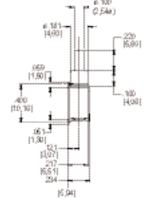


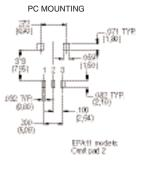




EP12SD1SA1BE **SPDT**







PC MOUNTING

Third Angle Projection

SA1 is only available with B contact materials option + S plunger. Not Available on DPST models.

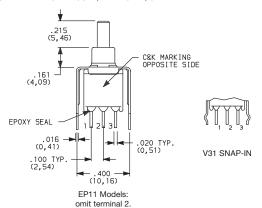


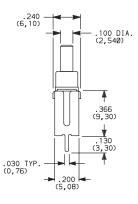



TERMINATIONS ---

V3 VERTICAL MOUNT, V-BRACKET

V31 VERTICAL MOUNT, V-BRACKET, SNAP-IN



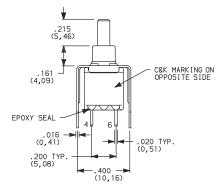


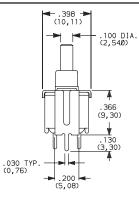


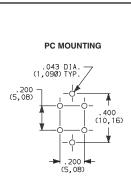


EP12SD1V3BE SPDT

V3 VERTICAL MOUNT, V-BRACKET









EP21SD1V3BE DPST

CONTACT MATERIAL

OPTION CODE	RoHS COMPLIANT *	RoHS COMPATIBLE *	CONTACT MATERIAL	TERMINAL PLATING	R/	ATINGS
В	YES	YES		GOLD ¹		
K	NO	YES	GOLD ¹	TIN-LEAD ⁶	LOW LEVEL/DRY CIRCUIT	0.4 VA MAX. @ 20 V AC OR DC MAX.
Р	YES	YES		MATTE-TIN ⁷		
Q	YES	YES	SILVER ^{4,5}	SILVER 5	POWER	1 AMP @ 120 V AC OR 28 V DC.
M	NO	YES		TIN-LEAD ⁶		
S	YES	YES		MATTE-TIN ⁷		
G	YES	YES	GOLD OVER SILVER ^{2,3}	GOLD ³	LOW LEVEL/DRY CIRCUIT OR POWER	0.4 VA MAX @ 20 V AC OR DC MAX. OR 1 AMP @ 120 V AC OR 28 V DC.
L	NO	YES		TIN-LEAD 6		
R	YES	YES		MATTE-TIN ⁷		

^{*} Note: See Technical Data section of this catalog for RoHS compliant and compatible definitions and specifications.

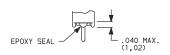
NOTE: Any models supplied with Q, B P, S ,R or G contact material are RoHS compliant. For the latest information regarding RoHS compliance, please go to: www.ittcannon.com/rohs.

All models $_{\circ}$ **N** $^{\circ}$ with all options when ordered with G, L, M, S, R or Q contact material.











¹ CONTACTS & TERMINALS: Copper alloy, with gold plate over nickel plate.

² END CONTACTS: Coin silver, with gold plate over nickel plate.

 $^{^{\}rm 3}$ CENTER CONTACTS & ALL TERMINALS: Copper alloy, with gold plate over nickel plate.

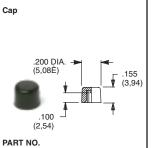
⁴ END CONTACTS: Coin silver, silver plated.

⁵ CENTER CONTACT & ALL TERMINALS: Copper alloy, silver plated.

⁶ TERMINALS: Copper alloy, with tin-lead alloy over nickel plate.

 $^{^{7}}$ TERMINALS: Copper alloy, with matte tin over nickel plate.

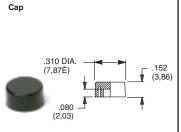
AVAILABLE HARDWARE



508101000 WHITE 508102000 BLACK 508103000 RED

Material: Nylon Finish: Gloss

Not for use on S1 plunger



PART NO.

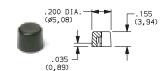
465801000 WHITE 465802000 BLACK 465803000 RED

Material: Nylon Finish: Gloss Not for use on S1 plunger Compatible with snap-fitting plungers EP11 & EP12 Models. R option only. .310 DIA. (ø7,87) (3,89) .038

585A01000 WHITE 585A02000 BLACK 585A03000 RED

Material: Nylon Finish: Gloss

Compatible with snap-fitting plungers EP11 & EP12 Models. R option only.



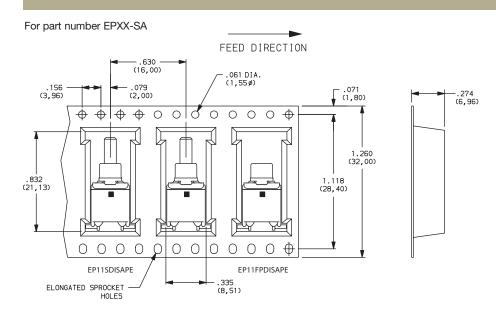
PART NO.

785A01000 WHITE 785A02000 BLACK 785A03000 RED

Material: Nylon Finish: Gloss

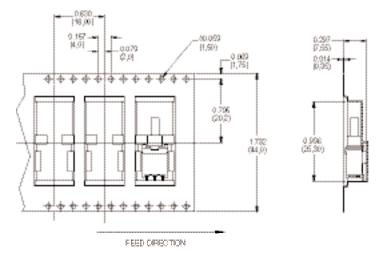
NOTE: Other colors available, consult Customer Service Center.

TAPE & REEL



REEL INFORMATION				
OUTSIDE DIAMETER	13.00 (330,0)			
PILOT HOLE	.512 (13,0)			
QUANTITY PER REEL	600			

For part number EPXX-SA1



REEL INFORMATION				
OUTSIDE DIAMETER	13.00 (330,0)			
PILOT HOLE	.795 (20,20)			
QUANTITY PER REEL	500			



